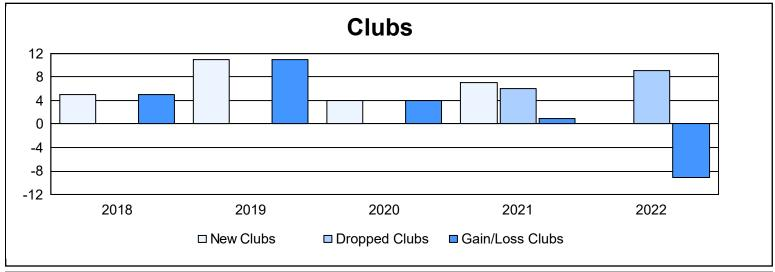
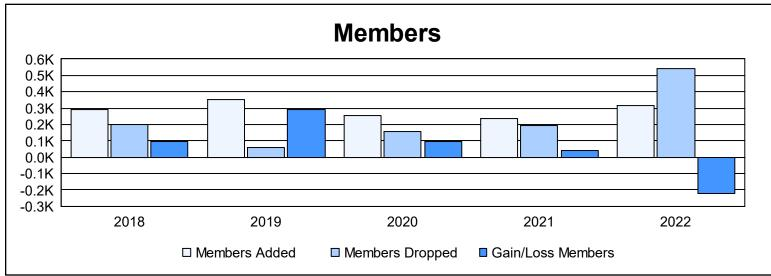
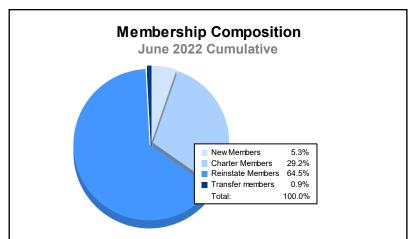
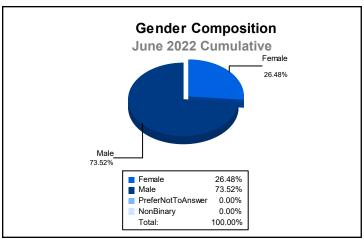
District 301A4 As of June 2022 Cumulative

Year	New Clubs	Dropped Clubs	Gain/ Loss Clubs	New Members	Charter Members	Reinstate Members	Transfer Members	Total Member Added	Total Members Dropped	Gain/ Loss Members
2017-2018	5	0	5	131	145	18	0	294	200	94
2018-2019	11	0	11	65	283	4	0	352	62	290
2019-2020	4	0	4	165	87	3	1	256	159	97
2020-2021	7	6	1	24	214	1	0	239	196	43
2021-2022	0	9	-9	17	93	205	3	318	539	-221
Average	5	3	2	80	164	46	1	292	231	61









MBR0065 Page 2 of 2 5/5/2023 1:39:56PM